



STRAIGHTENING BENCHES

INDEX

- UNIVERSAL JIG 6
- 106 BENCHES **12**
 - SETUPS 22



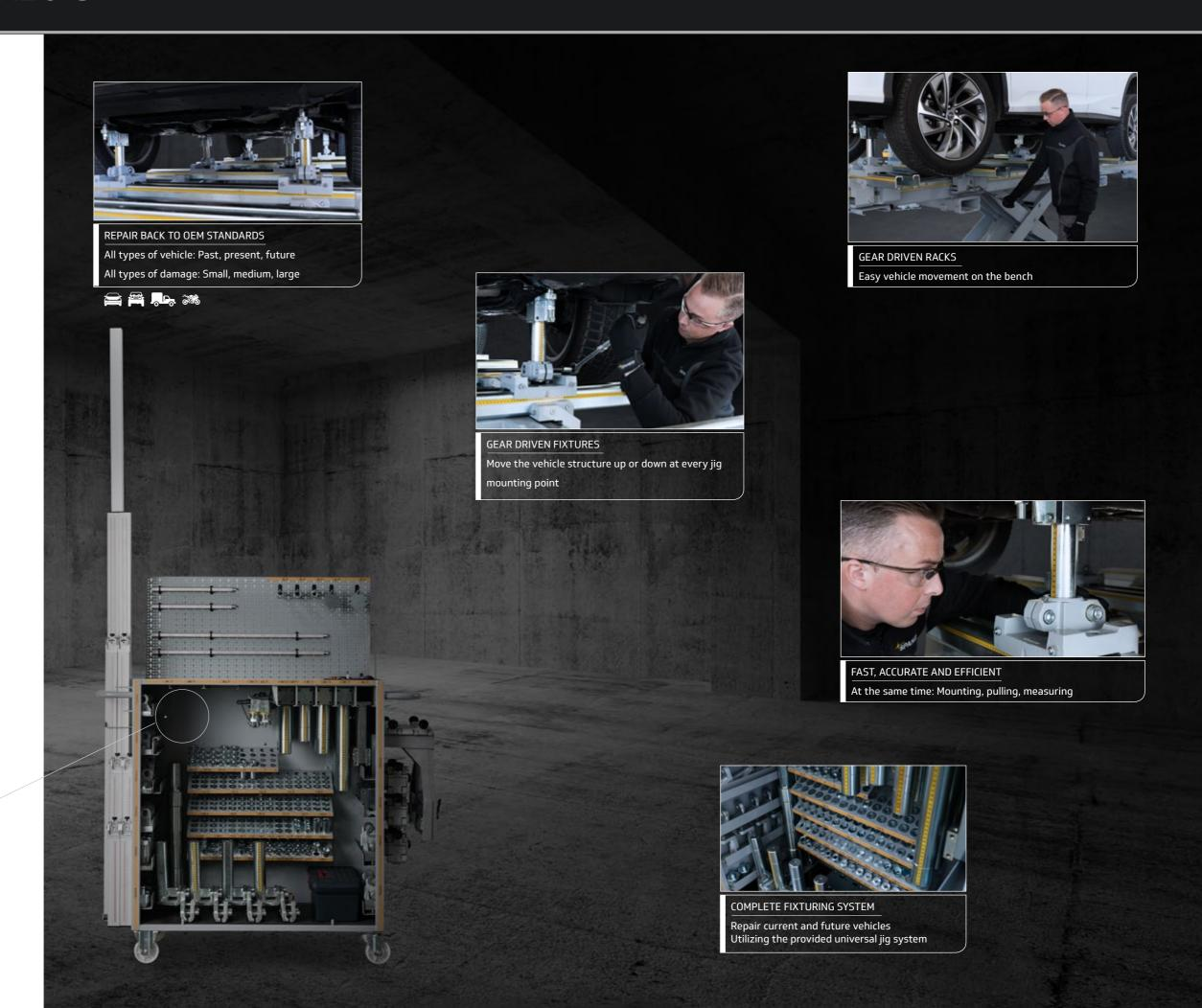
3D REPAIR

The Spanesi Universal Jig system is a sophisticated 3 dimensional repair platform that allows restoration of any vehicle back to OEM standards.

Throughout the entire process, repairs are precise, accurate and efficient.

Length, width and height values are all returned to original specifications. Downward and upward thrusting ensure a complete and efficient repair.

No optional equipment necessary. The movable universal jig trolley contains all of the items needed to repair current and future vehicles.



UNIVERSAL JIG

WINSTAR SOFTWARE LOADING TROLLEY

The universal jig datasheets are displayed in 3D, thus allowing an easy and intuitive analysis.

Allows the vehicle to be perfectly centered on the bench.

- Complete database
- 3D vehicle drawings
- Templates and vehicle profiles
- Twice yearly updates
- Updates available via the Spanesi website







MCPHERSON MEASURING SYSTEM

Easy control of struts and suspension parts. The McPherson Measuring System can also be used on external points (such as door hinges and pillars).



SET OF SPECIAL HARDENED BOLTS

GEAR DRIVEN RACK AND FIXTURES

minimal physical exertion.

Hardened bolts are provided for anchoring the vehicle during repair procedures.



ADAPTORS FOR ALUMINUM VEHICLES

Ergal aluminum adaptors to prevent cross-contamination during repairs to aluminum vehicles.





Provides smooth and effortless movement of the vehicle from end-to-end on the bench for alignment and straightening processes. Upward pushes and downward pulls are simple to perform and requires

MAJOR DAMAGE AND STRUCTURAL REPAIR

The 106 is a structural repair workstation that is capable of performing minor to major structural repair operations.


The 106 has been designed to stand up to the most intense pulling stresses; this is accomplished through the utilization of the most durable materials available, in order to maintain its performance throughout the years.

LENGHT	4/5 m
WIDTH WITH UNIVERSAL JIG	1,8 m
LIFTING CAPACITY	5000 kg
LIFTING HEIGHT	1,6 m
PULLING FORCE	10 ton

The 106 is equipped with removable wheels to allow the movement of the bench within the collision repair facility.



106 PLUS 106 EXT





INFLOOR INSTALLATION

The 106 PLUS is designed to be installed below the floor surface to enable maximum floor space within collision repair facility.

Loading and unloading vehicles is fast and efficient without the need for vehicle ramps.

LENGHT	4/5 m
WIDTH WITH UNIVERSAL JIG	1,8 m
LIFTING CAPACITY	5000 kg
LIFTING HEIGHT	1 m
PULLING FORCE	10 ton

FOR LARGE AND COMMERCIAL VEHICLES

The 106 EXT is designed for longer vehicles. With length of 6 metre, it is suitable for work on vans, light and medium duty trucks, SUVs and minivans.

The pulling column can be mounted in 12 locations surrounding the bench and delivers pulling capabilities at 360° around the vehicle.

LENGHT	6 m
WIDTH WITH UNIVERSAL JIG	1,8 m
LIFTING CAPACITY	5000 kg
LIFTING HEIGHT	1 m
PULLING FORCE	10 ton

16 / 106 ACCESSORIES

PULLING COLUMN LOADING RAMPS

Quickly and automatically locks into the bench without the aid of hammers or spanners. The Pulling Column has a 10 ton direct pulling capacity.



CONTROL BOX

The electro-hydraulic control box is moveable for ideal placement within the facility.

The dual-action scissor lifting has a loading capacity of 5000kg and 1.6 metre-lifting height (1m for the 106 EXT version).





Heavy-duty, removable ramps allowing for easy loading and unloading of the vehicle.

18 / 106 OPTIONALS

90BRTEL001 - TELESCOPIC PULLING ARM ATTACHMENT ACCESSORY

90VERSTM01 - ELECTRIC WINCH

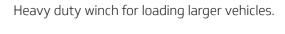
Enables the attachment of an additional piston for pulling and counter-pulling to 106 Series benches.

Allows the loading of a non-drivable vehicle.


90KITTIR01 - PULLING KIT FOR TELESCOPIC ARM

90VERSTM03 - HEAVY DUTY ELECTRIC WINCH

Telescopic arm complete with pneumatic-hydraulic pump, piston, chain and hook.






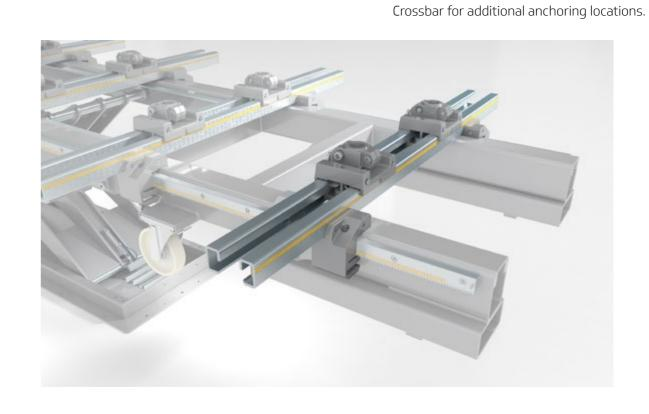


20 / 106 OPTIONALS

90RINV01 - DOWN-PULL ADAPTOR 90TRST02 - CROSSBAR

Allows vertical downward pulling.






90STARSUP1 - WALL MOUNTS FOR PLATFORMS

Mounts for hanging platforms onto the wall to keep the work environment organized.



90202580 - PLATFORMS FOR THE OPTIONAL SIXTH CROSSBAR

An set additional platforms for use with additional crossbars (sold separately).



22

106 | 4-5-6 METERS

- Bench
- Pulling Column
- Universal Jig
- McPherson
- Loading Trolley
- Positioning and Ascending Ramps

100TB | 4-5 METERS

- Bench Pulling Column 2 Crossbars 4 Clamps



102 | 4-5 METERS

- Bench Pulling Column Universal Jig McPherson



106 PLUS | 4-5 METERS



